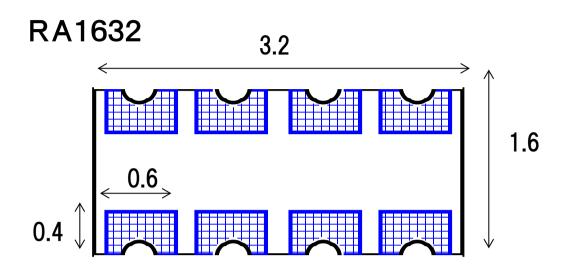
<Information>

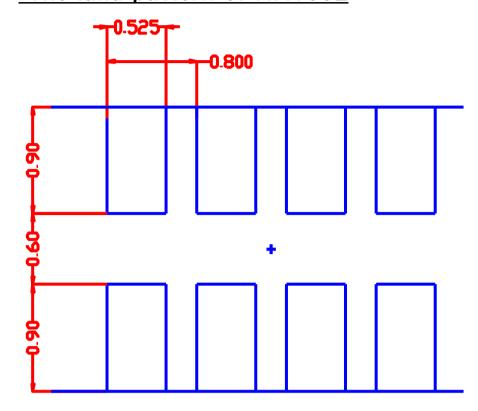
Although the terminal shape of the RM3216 is different from that of RA1632, the lower surface of the terminal overlaps and the RM3216 can be mounted with the same pattern as the land pattern of RA1632. Please refer to the following figure for details.

* For customers using RA series other than RA 1632, please contact our sales representative.

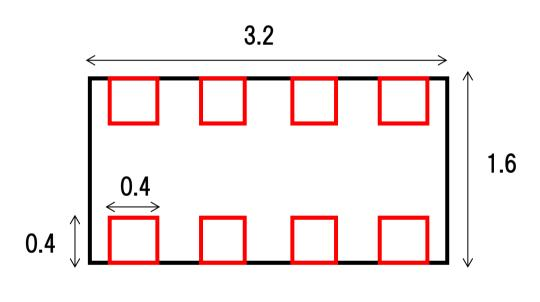
Back side



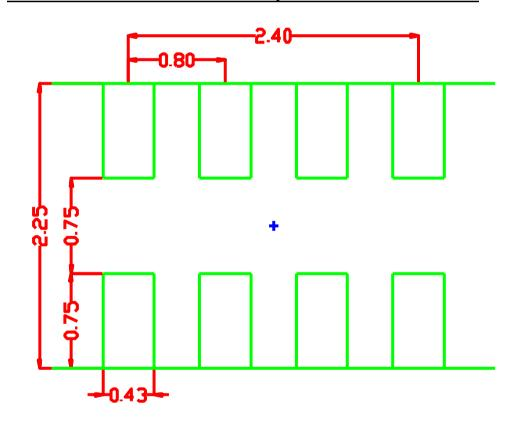
The land pattern of RA1632



RM3216



The recommended land patter of RM3216



Superposition of terminal sharpes of RA1632 and RM3216

